Student-Focused School Trachoma Prevention and Control Curriculum

School Trachoma Flipchart



Grade 1 Lesson 1: Cleanliness





Photo credit: http://photographersdirect.net

Grade 1 Lesson 1: Cleanliness


S. No	Self-Assessment Points	Are you clean? Yes or no?
		If no, go wash!
1	Student has clean face?	
2	Student has clean eyes?	
3	Student has clean nose?	
4	Student has clean clothes?	
5	Student has clean hair?	
6	Student has clean hands?	
7	Student has clean legs?	

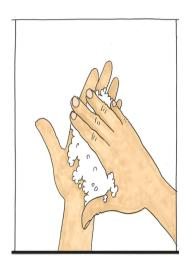
Grade 1 Lesson 2: Flies and Dirt

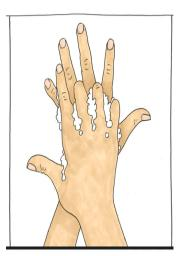


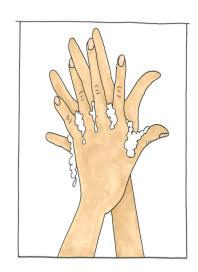
Grade 1 Lesson 3: Hand Washing

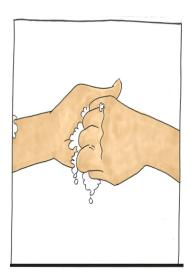








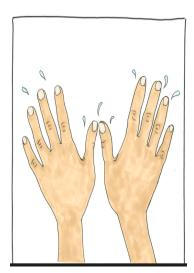












Grade 1 Lesson 3: Face Washing



Grade 1 Lesson 5: Good and Bad Latrine





Grade 1 Lesson 5: Proper Use of a Latrine



Grade 1 Lesson 5: Improper Use of a Latrine







Grade 2 Lesson 1: Eyes and the Important Parts of the Body




Photo Credit: Kevin Weir, ProjectRice.org

Grade 2 Lesson 2: Eye Sickness



Grade 2 Lesson 4: Identifying an Unhealthly Environment



Grade 2 Lesson 4: Identifying an Unhealthly Environment

PROBLEMS

What is the possible solution to children defecating near home?

What is the possible solution to children (with a dirty face and hands) playing in dirty places near swarms of flies?

What do you think are the possible solutions to swarms of flies hovering over garbage and human feces near the home?

What is the possible solution to a water container (supposed to be used for hand and face washing) turned over (empty- no possibility of washing hands and face)?

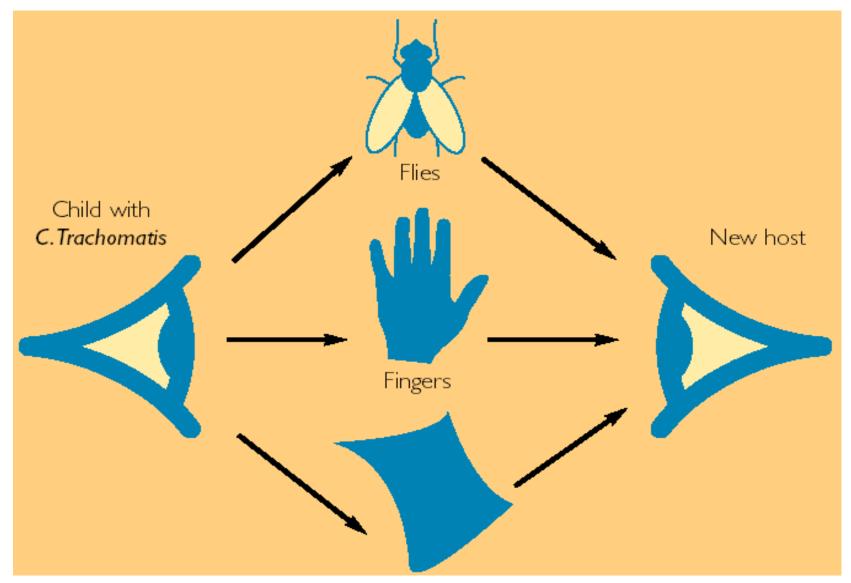
What do you think is the possible solution to the presence of animal feces near the home?

What do you think is the possible solution to people in a village having very dirty clothes?

Grade 2 Lesson 5: Good Choices of our Health

Fatuma is playing with Rahel. Rahel has very dirty eyes, face and hands. Flies are hovering on her face. What good suggestion for better health should Fatuma make to help her friend?

Grade 3
Lesson 2: The Transmission of Trachoma



Grade 3 Lesson 3: Hand and Face Washing

S.No	Checklist	Yes/No
1	All family members wash face at least twice a day	
	(morning and night).	
2	Family members wash hands whenever they find their	
	hands dirty.	
3	Family members wash hands before and after meal.	
4	Family members wash hands after latrine use.	
5	Elders help kids during hand and face washing	

- Mention any other family problems associated with hand and face
- on.

Grade 3 Lesson 3: The Transmission of Trachoma Action Plan

1. What is the problem? (Should be the same as your last answer
on the hygiene
checklist)
2.Brainstorm suggested solutions with your class or group members and write them here:
3. Who has to take action in order for the solutions to be implemented? (Do not forget the role of the HEW)
4. Make time line for each activity (when will each action happen?)
5. What are the expected changes and improvements?

Grade 3 Lesson 4: Having and Using A Latrine

Hyg	iene Checklist	
S.No	Checklist	Yes/No
1	There is an appropriate latrine at home.	
2	Family members use the latrine properly.	
3	Family members never defecate/urinate	
	outside of latrine.	
4	Family members wash hands after latrine use.	
5	Elders help kids during latrine use.	

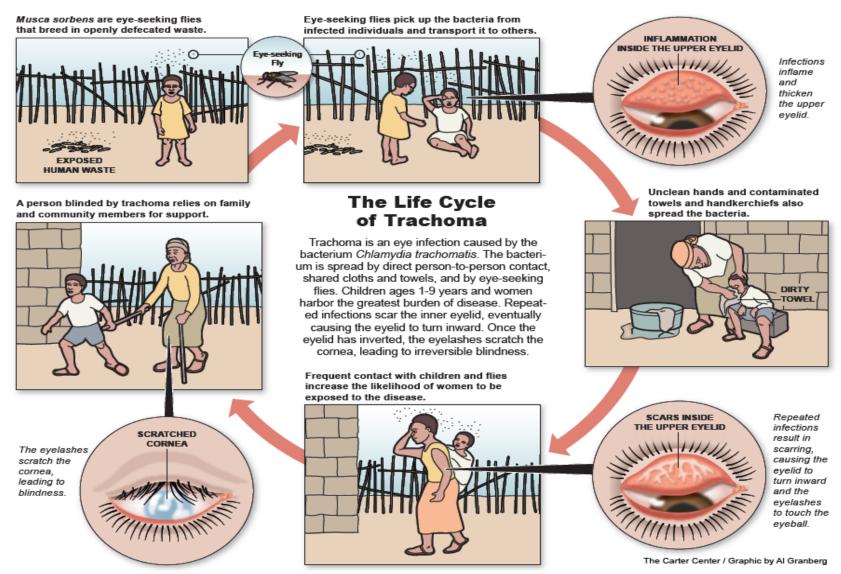
- 1.Mention any other family problem associated with latrine use
- 2. Select one major problem so that you will draw action plan to act on

Grade 3 Lesson 4: Having and Using A Latrine

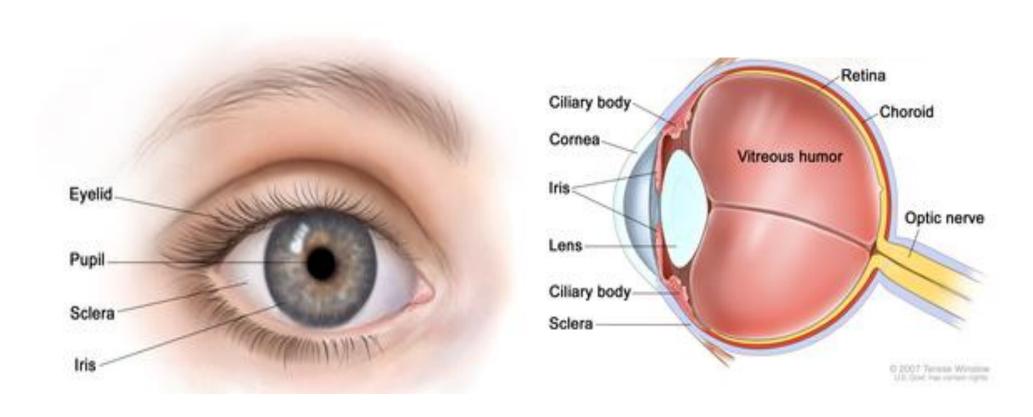
Action Plan

1. What is the problem? (Should be the same as your last answer on the hygiene checklist)
2.Brainstorm suggested solutions with your class or group members and write them here:
3. Who has to take action in order for the solutions to be implemented? (Do not forget the role of the HEW)
4. Make time line for each activity (when will each action happen?)
5. What are the expected changes and improvements?

Grade 4 Lesson 1: Signs and Symptoms of Trachoma



Grade 4 Lesson 1: Signs and Symptoms of Trachoma



Grade 4
Lesson 2: Treatment of Trachoma



Grade 4 Lesson 3: Hygine Checklist

Hygiene Checklist								
Name:	Date:		_					
Directions: Put a mark in each box wh	en you have completed a	task.						
	I	Mon	Tues	Wed	Thurs	Fri	Sat	Sun
Wash face in the morning								
Wash hands after going to the latrine	each time							
Wash hands before eating								
Wash face in the evening								
Use soap (or ash) when washing face	and hands							
Rub hands for 20 seconds when wash	ing hands							
Use latrine properly whenever needed	1							
Wash clothes (or wear clean clothes)								
Dispose solid and liquid waste proper	·ly							
Encourage others to wash their hands	, face, clothes, etc.							
Encourage others to use the latrine pr	operly							
Encourage others to dispose solid and	l liquid waste properly							
Answer these questions:								
1. What have you learned about keeping	ng yourself clean?							
2. What are some things you could im	prove?							
								