### **DEPARTMENT OF HEALTH & HUMAN SERVICES**

Public Health Service Centers for Disease Control and Prevention (CDC)

Memorandum



Date: July 7, 2010

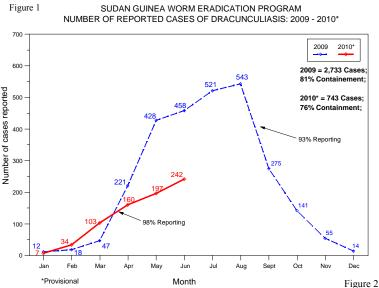
From: WHO Collaborating Center for Research, Training and Eradication of Dracunculiasis

Subject: GUINEA WORM WRAP-UP #198

To: Addressees

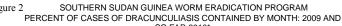
# <u>Detect</u> Every Case! <u>Contain</u> all transmission! <u>Explain</u> every source! ONE CASE OUTSIDE OF SUDAN IN JUNE!!

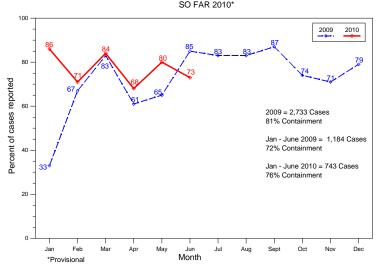
## SUDAN: 46% FEWER CASES, 75% CONTAINMENT DURING APRIL – JUNE



SSGWEP has reduced cases by -37% in January - June 2010 compared to the same period of 2009, and contained 76% of this year's cases so far compared to 72% containment of cases in January – June 2009. 220 (30%) of Sudan's 743 cases this year have been contained in one of the case containment centers, of which there are 7 in the Eastern Equatoria focus, 2 in Lakes/Central Equatoria focus, and 1 in the Warrab focus so far. The rate of reporting from villages under surveillance also has improved, from 93% in 2009 to 98% in 2010.

After a slow beginning with slightly increased cases early this year (compared to early 2009) that resulted from impaired operations due to an insecurity incident in Kapoeta County one year before, the Southern Sudan Guinea Worm Eradication Program (SSGWEP) has reported а reduction of -46% in cases during April -June 2010 (from 1,107 cases in April – June 2009 to 599), the first three months of its peak transmission season. And the program contained 75% of the April – June cases, compared to 72% containment of cases during the same period in 2009 (Figures 1 and 2, and Table 1). Cumulatively, the





SOUTHERN SUDAN GUINEA WORM ERADICATION PROGRAM

CASES REPORTED AND CONTAINED DURING 2010\* BY MONTH, COUNTY AND STATE

		Cases Contained / Cases Reported													%
State	County	Jan	Feb	Mar	Apr	May	Jun	Jul	Aug	Sept	Oct	Nov	Dec	Total	Contained
	Tonj North	1 / 1	2 / 2	0 / 0	4 / 4	11 / 14	36 / 46	/	/	/	/	/	/	54 / 67	81%
	Tonj East	0 / 0	1 / 1	1 / 1	8 / 8	3 / 3	32 / 38	/	/	/	/	/	/	45 / 51	88%
Warrab	Tonj South	0 / 0	1 / 1	0 / 0	1 / 1	2 / 2	2 / 3	/	/	/	/	/	/	6 / 7	86%
	Gogrial East	0 / 0	0 / 0	1 / 1	0 / 0	0 / 0	3 / 5	/	/	/	/	/	/	4 / 6	67%
STA	TE TOTAL	1 / 1	4 / 4	2 / 2	13 / 13	16 / 19	73 / 92	/	/	/	/	/	/	109 / 131	83%
	Kapoeta North	0 / 0	0 / 0	11 / 14	43 / 53	37 / 44	15 / 19	/	/	/	/	/	/	106 / 130	82%
Fastan	Kapoeta East	2 / 2	17 / 25	72 / 84	49 / 83	72 / 99	56 / 83	/	/	/	/	/	/	268 / 376	71%
Eastern Equatoria	Kapoeta South	0 / 0	0 / 0	0 / 1	5 / 6	4 / 4	0 / 1	/	/	/	/	/	/	9 / 12	0%
	Torit	/	/	/	/	/	0 / 1	/	/	/	/	/	/	0 / 1	0%
STA	TE TOTAL	2 / 2	17 / 25	83 / 99	97 / 142	113 / 147	71 / 104	/	/	/	/	/	/	383 / 519	74%
Lakes	Awerial	0 / 0	1 / 1	0 / 0	4 / 4	23 / 24	24 / 30	/	/	/	/	/	/	52 / 59	88%
STA	TE TOTAL	0 / 0	1 / 1	0 / 0	4 / 4	23 / 24	24 / 30	/	/	/	/	/	/	52 / 59	88%
Central Equatoria	Terekeka	1 / 2	1 / 3	2 / 2	0 / 0	0 / 1	4 / 4	/	/	/	/	/	/	8 / 12	67%
	TE TOTAL	1 / 2	1 / 3	2 / 2	0 / 0	0 / 1	4 / 4	/	/	/	/	/	/	8 / 12	67%
Western Bahr Al Ghazal	Jur River	1 / 1	0 / 0	0 / 0	1 / 1	5 / 5	/	/	/	/	/	/	/	7 / 7	100%
	TE TOTAL	1 / 1	0 / 0	0 / 0	1 / 1	5 / 5	/	/	/	/	/	/	/	7 / 7	100%
Western Equatoria	Mvolo	1 / 1	0 / 0	0 / 0	0 / 0	1 / 1	0 / 0	/	/	/	/	/	/	2 / 2	100%
STA	TE TOTAL	1 / 1	0 / 0	0 / 0	0 / 0	1 / 1	0 / 0	/	/	/	/	/	/	2 / 2	100%
	Nyriol	0 / 0	1 / 1	0 / 0	0 / 0	0 / 0	/	/	/	/	/	/	/	1 / 1	100%
Jonglei	Pibor	/	/	/	/	/	4 / 12	/	/	/	/	/	/	4 / 12	33%
STA	TE TOTAL	0 / 0	1 / 1	0 / 0	0 / 0	0 / 0	4 / 12	/	/	/	/	/	/	5 / 13	38%
	N SUDAN TOTAL	6 / 7	24 / 34	87 / 103	115 / 160	158 / 197	176 / 242	/	/	/	/	/	/	566 / 743	76%
6 CONTAINE	Ð	86%	71%	84%	72%	80%	73%		1	1	1	1	1	76%	

As reported in the previous issue, *Guinea Worm Wrap-Up # 197*, only 26% of expected surveillance reports from non-endemic districts were received in January – April 2010; and there was no change in the status of provision of safe water in endemic villages. There have been 11 security incidents affecting Guinea worm program operations in January – May 2010 compared to 17 such incidents in January – May 2009. <u>Dr. Luka Tombikana Monoja</u> is the newly designated minister of health of the Government of Southern Sudan.

Two of the 31 technical assistants provided to this program by The Carter Center in addition to 20+ Sudanese program officers are former "Lost Boys of Sudan", now young Sudanese men resettled in the United States who are US citizens, and have returned to help eradicate dracunculiasis from Southern Sudan. They are <u>Mr. David Thon</u>, a 2009 MPH graduate of the Rollins School of Public Health, Emory University and <u>Mr. Peter Anyang Manyang</u>, a 2010 MPH graduate of the Mailman School of Public Health , Columbia University, New York.

The World Health Organization office in Juba delivered 79 motorcycles, 350 bicycles and communication equipment on June 9<sup>th</sup> to <u>Dr Nathen Atem</u>, Director-General of Preventive Medicine of GOSS. This equipment will enable every County Surveillance Officer the mobility and access to communication tools to strengthen Integrated Disease Surveillance and Response for all epidemic prone diseases, including dracunculiasis.

During an active case search operation in Burator Payam of Pochalla County in Southern Sudan, the search team met with an Ethiopian Dracunculiasis Eradication Program (EDEP) team in the Tedo Area of Gog Woreda, on the Ethiopian side in the border village of Nyum. They exchanged greetings and T-shirts as a sign of good will. Mr Solomon Mengesha, Carter Center logistician with the EDEP in Gog Woreda, informed the Sudan team that 11 cases of Guinea-worm disease had been admitted to the Gog Woreda Case Containment Center during January-May 2010. They discussed a rumor about a 39 year-old Ethiopian woman with suspected multiple worms that allegedly had come to the Alari Refugee camp in Pochalla County, which was searched by the Sudanese team with the help of the refugee camp chair-person, but the woman was not found. The Pochalla County surveillance officer will continue the investigation. This cross-border exchange and collaboration is a welcome exercise for both countries.

# HAS GHANA SEEN ITS LAST CASE ALREADY? REPORTS ZERO CASE IN JUNE!

Ghana's only previous zero case monthly report occurred in November 2009 and since then it has reported 3 or less cases each month until June 2010 (Table 4). Ghana has reported only three uncontained cases of dracunculiasis since June 2009: one each in June, July, and October. Table 3 shows the information regarding the cases in June, July, and October 2009 that were not contained and the villages where the cases were detected. All three villages have been under high surveillance alert status throughout 2010. Although the standards for case containment were not met for cases 1 and 2, in 2009 ABATE® larvicide was being applied monthly to all sources of unsafe drinking water in these communities. Transmission from case 3 in 2009 was prevented. All Ghana has begun pilot testing a reward scheme in all endemic districts, which pays 30 Ghanaian cedis (~US\$22) for reporting of a case of GWD if it is contained at a case containment center. Ghana's GWEP has conducted joint GW/trachoma case searches in Savelugu and Tolon Districts in May, and is considering additional joint GW/Buruli ulcer case searches in selected areas.

## Table 2

COUNTRIES REPORTING CASES		NUMBER OF CASES CONTAINED / NUMBER OF CASES REPORTED													
	JANUARY	FEBRUARY	MARCH	APRIL	MAY	JUNE	JULY	AUGUST	SEPTEMBER	OCTOBER	NOVEMBER	DECEMBER	TOTAL*	CONT.	
SUDAN	6 <sub>/</sub> 7	<sup>24</sup> / <sub>34</sub>	<sup>87</sup> / <sub>103</sub>	115 <sub>/</sub> 160	158 <sub>/</sub> 197	176 <sub>/ 242</sub>	/	/	/	/	/	/	566 <sub>/</sub> 743	76	
GHANA	<sup>2</sup> / <sub>2</sub>	<sup>3</sup> / <sub>3</sub>	1 / 1	1 / 1	1 / 1	°, o	/	/	/	/	/	/	<sup>8</sup> / <sub>8</sub>	100	
MALI	0 / <sub>0</sub>	0 / <sub>0</sub>	0 <sub>/0</sub>	0 <sub>/0</sub>	1 / 1	° / <sub>0</sub>	/	/	/	/	/	/	1 / 1	100	
ETHIOPIA	0 / <sub>0</sub>	1 / 1	<sup>2</sup> / <sub>2</sub>	6 <sub>/</sub> 6	<sup>1</sup> / <sub>2</sub>	0 / 1	/	/	/	/	/	/	<sup>10</sup> / <sub>12</sub>	83	
TOTAL*	<sup>8</sup> /9	<sup>28</sup> / <sub>38</sub>	<sup>90</sup> /106	122 <sub>/</sub> 167	161 <sub>/</sub> 201	176 <sub>/ 243</sub>	/	/	/	/	/	/	<sup>585</sup> / <sub>764</sub>	77	
% CONTAINED	89	74	85	73	80	72							77		
% CONT. OUTSIDE SUDAN	100	100	100	100	75	0							90		

## Number of Cases Contained and Number Reported by Month during 2010\* (Countries arranged in descending order of cases in 2009)

\* provisional

Shaded cells denote months when zero indigenous cases were reported. Numbers indicate how many imported cases were reported and contained that month.

#### NUMBER OF CASES CONTAINED / NUMBER OF CASES REPORTED COUNTRIES REPORTING CASES % JANUARY FEBRUARY MARCH APRIL MAY JUNE JULY AUGUST SEPTEMBER OCTOBER NOVEMBER DECEMBER TOTAL\* CONT. <sup>4</sup>/<sub>12</sub> 11 , / 55 SUDAN <sup>49</sup>/50 6<sub>/</sub> 7 <sup>1</sup>/<sub>2</sub> 40 , GHANA 14 / <u>23</u> <sup>34</sup>/<u>43</u> 7/7 <sup>3</sup>/<sub>3</sub> 5<sub>/</sub>7 1 / MALI <sup>2</sup>/5 6<sub>/6</sub> <sup>6</sup>/8 2/2 / 1 2 / 2 ETHIOPIA ່ດ ΄ 0 0/0 0<sub>/</sub>0 / 0 NIGERIA ΄ ο <sup>2</sup>/<u>5</u> NIGER ΄ ο ′ 0 ΄ ο 45 / <u>63</u> 61 / <u>68</u> FOTAL\* % CONTAINED % CONT. OUTSIDE SUDAN

## Number of Cases Contained and Number Reported by Month during 2009\* (Countries arranged in descending order of cases in 2008)

\* provisional

Shaded cells denote months when zero indigenous cases were reported. Numbers indicate how many imported cases were reported and contained that month.

# Figure 3

Number of Indigenous Cases Reported During the Specified Period in 2009 and 2010\*, and Percent Change in Cases Reported

Country		us Cases orted		% CHANGE 2009 - 2010*		
	2009	2010*	-100%	-50%	0%	50%
Ghana (6)	228	8	-96%			
Mali (6)	8	1	-88%			
Ethiopia (6)	21	12		-43%		
Sudan (6)	1184	743		-37%		
Total	1441	764		-47%		
All countries, excluding Sudan	257	21	-92%			

\* Provisional: excludes cases exported from one country to another

(6) Indicates months for which reports were received, i.e., Jan. -June 2010\*

## Table 3

ID NO.	MONTH	DISTRICT	VILLAGE DETECTED	Age	CLAIMED DATE OF GUINEA WORM EMERGENCE	HISTORY	REASON(S) FOR NON- CONTAINMENT	POSSIBILITY OF TRANSMITING GWD (YES OR NO)	CLASSIFY STATUS OF COMMUNITY FOR 2010 (AT RISK /NO RISK*)	CLASSIFICATION (INDIGENOUS /IMPORTED)
1	Jun-09	Savelugu- Nanton	Diare	18	4-Jun-09	Farmer. Patient detected as suspect case, but not recently seen as the young man was staying in a farm settlement . Detected with worm hanging by national/regional/district case search team. ABATE was being applied monthly in all known unsafe sources of drinking water in Diare.	Not detected until 5 June 2009 (> 24 Hours based on having lost contact with patient since 1 June.)	YES	High Risk	Indigenous
2	Jul-09	Savelugu- Nanton	Tampion	10	Uncertain	This young girl was found by The Gushegu Technical Advisor (TA) with a hanging worm by the road side. The Gushegu TA called the Savelugu Team to look at the case. When they went the family of the girl claimed the girl never had GW. All indicators point to the fact that the family is not telling the truth. ABATE was being applied monthly in all known unsafe sources of drinking water in Tampion.	Patient was detected on 24 July 2009	YES	High Risk	Imported
3	Oct-09	Central Gonja	Tidrope	33	29-Oct-09	Patient was detected at suspect stage and monitored continuously until worm emerged. However case removed bandage and thus was not continuously bandaged until worm was expelled. He was however monitored closely by the district team and the team believes that the case did not have the potential to infect a water source. ABATE was being applied monthly in all known unsafe sources of drinking water in Tidrope.	Removed dressing*	NO	Low Risk	Indigenous

## GHANA GUINEA WORM ERADICATION PROGRAMME TRACKING OF UNCONTAINED CASES, 2009-2010

\* Removal of occlussive bandages does not necessarily violate the standards for case containment, as long as the patient is monitored daily and no contamination of sources of water occurs.

## **ETHIOPIA**





World Health Organization

THE CARTER CENTER



The Federal Minister of Health, the Honorable Dr. Tedros Adhanom Ghebreyesus, convened a meeting on May 15 to discuss the problems observed by the team of ministry, World Health Organization (WHO) and Carter Center staff who visited Gambella Region in April (see Guinea Worm Wrap-Up # 197). Representatives from the Ministry of Health, WHO and The Carter Center attending the meeting proposed actions to address weaknesses in supervision, reporting and community awareness. WHO will assist surveillance activities outside of Gog woreda (the only confirmed endemic woreda-or district-in Ethiopia), and responsibility for monthly reporting in areas free of GWD will be transferred from village volunteers to Health Extension Workers. Participants decided that the federal ministry would provide a mobile health education van and that authorities would train regional, zonal and woreda focal persons and conduct community mobilization from May 9 to June 12, with financial and technical assistance provided by WHO/Ethiopia. Revised reward modalities for reporting of cases of GWD were announced during these trainings: 500 Ethiopian Birr, about US\$ 37, to the patient with GWD and 500 Birr to the informant.

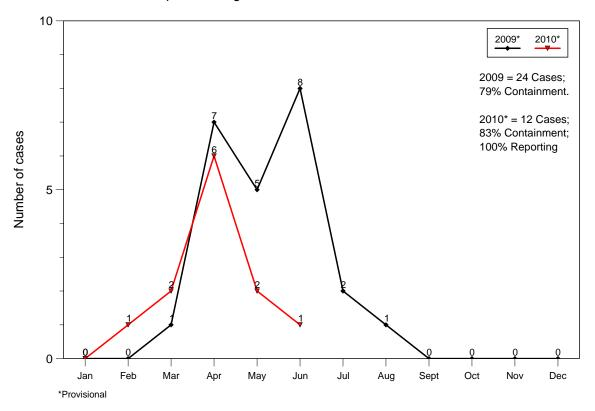
<u>Dr. Ernesto Ruiz-Tiben</u>, director of Guinea Worm Eradication Program at The Carter Center, made a supervisory visit to Ethiopia on June 8-15. He met with the National Ethiopian Dracunculiasis Program (EDEP) Coordinator <u>Mr. Gole Ejeta</u>, the director <u>Dr. Chieng</u> and GW staff from the Gambella Regional Health Bureau, <u>Mr. Getachew Temeche</u>, the WHO/Ethiopia GW focal point officer, <u>Mr. Teshome Gebre</u>, director of The Carter Center's office in Ethiopia, and with <u>Ms. Jessica Flannery</u> and <u>Mr. Adam Weiss</u>, Carter Center Technical Advisors to the EDEP in Gog Woreda. Dr. Ruiz visited Gambella town and other endemic localitites in Gog Woreda and stressed to all concerned the urgency of stopping transmission of dracunculiasis in Ethiopia this year. He raised the issue of a four-month long bureaucratic impasse that had delayed motorcycle driving permits for Field Officers of the program in the endemic woreda with Dr. Chieng, which was resolved the following day. With Carter Center assistance, village-based active surveillance has been expanded to all 72 inhabited villages/localities in Gog Woreda since January 2010. Dr. Ruiz met with WHO staff in Addis Ababa, and with Federal Minister of Health Dr. Tedros, who expects monthly reports on the status of the EDEP from the recently appointed director of public health for Gambella Region, Dr. Chieng.

Ethiopia has reported 12 cases in January-June 2010, all but two of which were contained (Figure 4). The first uncontained case self-reported to the Pugnido case containment center on May 29, 2010. However, the 40 year old male patient had had a swelling below a buttock for about three weeks which was thought to have been a bee sting prior to his admission to the containment center. The patient's wife reported that she had cut open the wound (swelling) approximately one month ago and a white worm became visible (about May 8, 2010). She reported that she and her husband kept this hidden from everyone outside of their house in Wicini Village. Reportedly, the patient has had a long-standing feud with village volunteers (there are two, but one lives near their house). Upon admission to the containment center approximately 3 inches (7 centimeters) of the worm was already exposed. The patient had reportedly told the village volunteer and village chief repeatedly that he had a bee sting and the village volunteer reported seeing the swelling approximately three weeks before with no evident open lesion. Moreover, the patient reported bathing in Tanchay and Odieli Ponds, and his wife

reported that these were entered with the exposed worm. All incriminated ponds were treated immediately with ABATE® larvicide. The probable source(s) of infection are thought to be: a pond within Wicini village, but most likely a pond on the corridor between Atheti / Wicini and Pugnido Town. The second uncontained case of GWD, a 34 year old man, also from Wicini Village, self-reported to the case containment center on June 26 with a Guinea worm that had emerged about 4 days before. Investigations of this case confirmed that the patient had not contaminated a source of drinking water, as he had been in the Pugnido refugee camp (where there is safe drinking water) and had no history of entering any ponds in the vicinity. Moreover, the EDEP has been dosing all stagnant sources of unsafe drinking water in the vicinity of the camp with ABATE® larvicide on a monthly basis. A supervisory visit to Wicini revealed that filter coverage was good. The chief and others interviewed were aware and felt positive about prevention measures and community detection. Wicini and the walking paths connecting it to Pugnido Town, Abiwiri, Utuyo and other high risk farming communities are all under high surveillance alert status and all ponds along the walking paths are being dosed regularly with ABATE® larvicide.



Ethiopia Dracunculiasis Eradication Program Number of Reported Indigenous Cases of Dracunculiasis: 2009-2010\*



# IN BRIEF

**Nigeria.** <u>NO</u> case of Guinea worm disease in Nigeria in June! An alleged case reported by the *Nigerian Tribune* on June 24, 2010 was investigated by <u>Dr. Cephas Ityonzughul</u> of WHO/Nigeria (and former zonal facilitator in the Nigerian GWEP) and the "worm" specimen was examined at World Health Organization Collaborating Center for Research, Training and Eradication of Dracunculiasis at the Centers for Disease Control and Prevention in Atlanta and confirmed not to be a worm at all. Hence, this patient is <u>not</u> a case of Guinea worm disease.

Nigeria has recently installed one National toll-free number 0800 100 1000 for reporting of alleged cases of dracunculiasis. Citizens can call on this one number from anywhere in Nigeria and the call will search for an available operator who will collect all the information regarding the suspected case for further follow-up.

**Benin**. The World Health Organization held a post-certification meeting in Cotonou, Benin During June 1-4, 2010 for the countries in Africa that have been certified as free of dracunculiasis but still continue to be at risk of importations of cases from endemic countries. Nine countries participated: Benin, Cameroon, Guinea, Liberia, Mauritania, Republic of Central Africa, Senegal, Sierra Leone, and Uganda. Participants reviewed the current status of dracunculiasis surveillance in certified countries and formulated recommendations towards improving such surveillance, and agreed on Standard Operating Procedures for surveillance and reporting.

## MEETINGS

The Carter Center and the World Health Organization will co-sponsor the 2011 meeting of Guinea Worm Eradication Programs during February 15-18 to review the status of eradication efforts in the currently endemic countries and discuss the status of surveillance and response capacity in the seven countries now in the pre-certification stage. The review will be held at The Carter Center in Atlanta. The Carter Center and former <u>US President and Mrs. Jimmy Carter</u> will also host a special ceremony on the evening of Thursday, February 17, 2011 to recognize the interruption of transmission of dracunculiasis in Niger and Nigeria during 2008.

Ghana will hold its annual in-country GWEP Review in Accra during July 27-28, 2010.

## DEFINITION OF CASE CONTAINMENT

A case of Guinea worm disease is contained if <u>all</u> of the following conditions are met:

- 1. The patient is detected before or within 24 hours of worm emergence, and
- 2. The patient has not entered any water source since the worm emerged, and
- 3. The village volunteer has <u>properly managed</u> the case, by cleaning and bandaging until the worm is fully removed, and by giving health education to discourage the patient from contaminating any water source (if two or more emerging worms are present, the case is not contained until the last worm is pulled out), **and**
- 4. The containment process, including verification that it is a case of Guinea worm disease, is <u>validated by a supervisor within 7 days</u> of the emergence of the worm.

# GUINEA WORM DISEASE IN PRINT, IN THE NEWS AND IN CYBERSPACE

Kristof, N. Good news from Africa - one biblical scourge is almost licked. *The Gazette* [serial online]. April 30, 2010:A.21.

http://proquest.umi.com/pqdweb?did=2023430011&sid=4&Fmt=3&clientId=1917&RQT=309&VName=PQD

Kristof, N.D. Winning the Worm War:[Op-Ed]. *New York Times* (Late Edition (east Coast)) [serial online]. April 29, 2010;A.31.

http://proquest.umi.com/pqdweb?did=2021022821&sid=5&Fmt=3&clientId=1917&RQT=309&VName=PQD

MacKenzie D.. Parasite lost. *New Scientist* [serial online]. March 2010;205:39. http://proquest.umi.com/pqdweb?did=2005842101&sid=7&Fmt=2&clientId=1917&RQT=309&VName=PQD

Health & Development International; Improving Global Health Efforts around Maternal Mortality. *Women's Health Weekly* [serial online]. March 2010;532. <u>http://proquest.umi.com/pqdweb?did=1984874691&sid=6&Fmt=3&clientId=1917&RQT=309&VName=PQD</u>

South Sudan: Pastoralists threaten Guinea worm elimination. *Sudan Tribune* [serial online]. June 23, 2010. http://proquest.umi.com/pqdweb?did=2063988881&sid=3&Fmt=3&clientId=1917&RQT=309&VName=PQD

Habila, I. Daily Champion Nigeria: Yuguda's Water Projects in Bauchi June 30, 2010. http://allafrica.com/stories/201006300389.html

> Inclusion of information in the Guinea Worm Wrap-Up does not constitute "publication" of that information. In memory of BOB KAISER

For information about the GW Wrap-Up, contact the WHO Collaborating Center for Research, Training, and Eradication of Dracunculiasis, CGH, Centers for Disease Control and Prevention, F-22, 4770 Buford Highway, NE, Atlanta, GA 30341-3724, U.S.A. FAX: 770-488-7761.

The GW Wrap-Up web location is <u>http://www.cdc.gov/ncidod/dpd/parasites/guineaworm/default.htm</u> Back issues are also available on the Carter Center web site English and French are located at <u>http://www.cartercenter.org/news/publications/health/guinea\_worm\_wrapup\_english.html.</u> <u>http://www.cartercenter.org/news/publications/health/guinea\_worm\_wrapup\_francais.html</u>



CDC is the WHO Collaborating Center for Research, Training, and Eradication of Dracunculiasis.